

chakanacopper.com TSX.V: PERU | OTCQB: CHKKF | FRA: 1ZX



2 SAFE HARBOUR



This presentation ("Presentation") does not constitute an offer of any securities for sale or a solicitation of an offer to purchase any securities . This Presentation, and the information contained herein, is not for release, distribution or publication into or in the United States or any other jurisdiction where applicable laws prohibit its release, distribution or publication. This Presentation is being issued by Chakana Copper Corp. (the "Company") for information purposes only in relation to the Company's proposed private placement ("Placing") of shares of the Company (the "Shares"). Reliance on this Presentation for the purpose of engaging in any investment activity may expose an individual to a significant risk of losing all of the property or other assets invested.

The contents of this Presentation are confidential and may not be copied, distributed, published or reproduced in whole or in part, or disclosed or distributed by recipients to any other person. No reliance may be placed for any purpose whatsoever on the information or opinions contained in this Presentation or on its completeness, accuracy or fairness. No person should treat the contents of this Presentation as advice relating to legal, taxation or investment matters, and must make their own assessments concerning these and other consequences of investing in securities of the Company, including the merits of investing and the risks. Prospective investors are advised to consult their own personal legal, tax and accounting advisors and to conduct their own due diligence and agree to be bound by the limitations of this disclaimer.

Certain statements in this Presentation may constitute forward-looking information within the meaning of applicable securities laws. Generally, forward-looking information can be identified by the use of forward-looking terminology such as "expects", "believes", "anticipates", "budget", "scheduled", "estimates", "forecasts", "intends", "plans" and variations of such words and phrases, or by statements that certain actions, events or results "may", "will", "could", "would" or "might", "be taken", "occur" or "be achieved". Certain statements, beliefs and opinions in this Presentation (including those contained in graphs, tables and charts), which reflect the Company's or, as appropriate, the Company's directors' current expectations and projections about future events, constitute forward-looking information. Forward-looking information contained in this Presentation is based on certain assumptions regarding, among other things, expected growth, results of operations, performance, industry trends and growth opportunities. While management considers these assumptions to be reasonable, based on information available, they may prove to be incorrect. By their nature, forward-looking statements involve a number of risks, uncertainties and assumptions that could cause actual results or events to differ materially from those

expressed or implied by the forward-looking statements. These risks, uncertainties and other factors include, but are not limited to risks associated with general economic conditions; adverse industry events; marketing costs; loss of markets; future legislative and regulatory developments; inability to access sufficient capital from internal and external sources, and/or inability to access sufficient capital on favourable terms; the mining industry generally, income tax and regulatory matters; the ability of Chakana to implement its business strategies including expansion plans; competition; currency and interest rate fluctuations, and fluctuations in the price of copper. The foregoing factors are not intended to be exhaustive. These risks, uncertainties and assumptions could adversely affect the outcome and financial effects of the plans and events described herein. Forward-looking statements contained in this Presentation regarding past trends or activities should not be taken as a representation that such trends or activities will continue in the future. The Company does not undertake any obligation to update or revise any forward-looking statements, whether as a result of new information, future events or otherwise. No person should place undue reliance on forward-looking statements, which speak only as of the date of this Presentation. Examples of forward-looking information in this Presentation include metal price assumptions, cash flow forecasts, projected capital and operating costs, metal or mineral recoveries, mine life and production rates, none of which are based on any preliminary economic assessment, pre-feasibility study, or feasibility study.

Historical exploration information contained in this Presentation has been obtained from publicly available third-party sources and Chakana has not verified any such information. Technical information in this Presentation has been approved by David Kelley, a director of Chakana, and a Qualified Person as defined by NI 43-101 – Standards of Disclosure for Mineral Projects.

Disclosure in this presentation relating to the definition of an initial inferred resource is qualified by the fact that the potential quantity and grade of any such inferred resource is conceptual in nature and that at this time there is insufficient exploration to define a mineral resource and it is uncertain if further exploration will result in the exploration target being delineated.

3

COMPANY SNAPSHOT


HIGHLIGHTS



- New Cu-Au-Ag discovery with initial high-grade inferred resource open at depth:
 - 4.8 Mt 0.97% Cu, 0.72 g/t Au, and 61 g/t Ag underground
 - 1.9 Mt 0.65% Cu, 1.29 g/t Au, and 37.1 g/t Ag open pit

130 million pounds Copper, 191,000 ounces Gold, 11.7 million ounces Silver

- Tier 1 upside potential to be tested in 2024
 - Only 28 out of 154 defined targets tested (18%)
 - Huge <u>MEGA-GOLD</u> porphyry target with multi-million ounce potential
 - La Joya high-sulfidation epithermal target
 - Numerous additional high-grade breccia pipes
 - Drill permit received June 28, 2023
 - Fully-funded 3,000 m drill program starts by April 1, 2024
- Located in Ancash
 - Peru's most favorable mining province

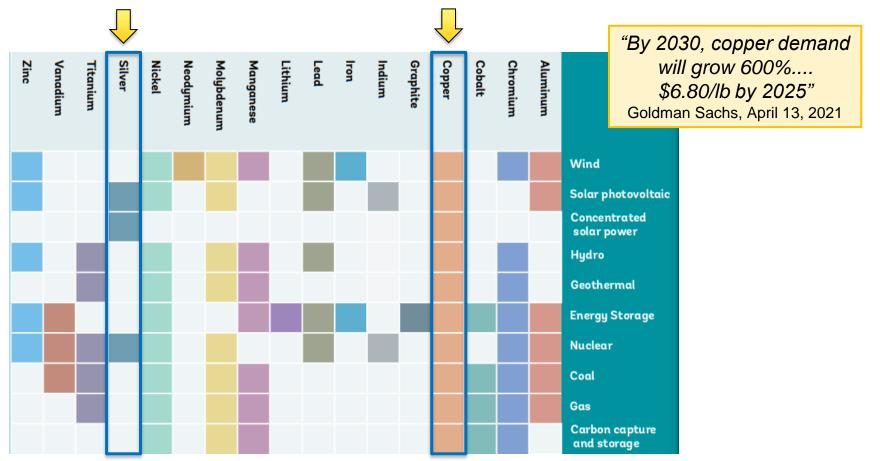




CLEAN ENERGY TRANSITION

CHAKANA COPPER

MINERALS FOR CLIMATE ACTION



SHARE STRUCTURE





	March 20, 2024
Shares Outstanding	251,773,069
Warrants	109,634,299
Options	10,025,000
Fully Diluted	371,437,368
Market Cap (Mar 20, '24)	CDN\$22.6M
Share Price (Mar 20, '24)	CDN \$0.09
Daily Vol.	~288,100

Family Office and Institutional Investors: US Global, Sprott Asset Management, Osisko Development, Bally Capital Advisors, Blue Lakes Capital, Dragon Tree Capital, CCGF Holdings, Synergy Resources Capital, Rick Rule Investments, Commodity Discovery Fund

5

EXPERIENCED

BOARD & MANAGEMENT



Directors

١	TS
N	
	墓

Douglas Silver
Chairman & Director

M.Sc Economic Geology, 40+ years in the industry. Senior roles with Anaconda, Bond International Gold, Balfour Holdings, co-founded **International Royalty Corporation**. Portfolio manager for Red Kite Management and for **Orion Resources Partners**. Elected to the US <u>and</u> Canada Mining Hall of Fame and founded the Denver Gold Group.



John Black
Director

M.Sc Economic Geology, P.Geo, 35+ years international exploration experience with Kennecott, Rio Tinto, WMC, founding president/CEO of **Antares** Minerals. Currently CEO of **Regulus** Resources and **Aldebaran** Resources.



David Kelley CEO, President & Director M.Sc Economic Geology, P. Geo, 35+ years international exploration experience; 22 years with majors - **BHP**, **WMC**, **Newmont**, **MMG**. Discoveries in Mongolia, French Guiana, Nunavut, Peru.

Tom Wharton
Director

30+ years of business experience in start-up, development, operation and financing of early-stage companies.

Darren Divine

Director

Provides corporate finance advisory services to private & public companies, active member of the TSX Venture Exchange's Local Advisory Committee.

Management

Xavier Wenzel, CPA, CFO CPA with 20+ years experience in accounting, auditing and executive roles in public and private companies; bilingual in Spanish and English.

Mario Chirinos, General Manager, Peru Lawyer with 15 years experience advising national and international mining companies operating in Peru. Senior Associate with Dentons Gallo, Barrios, Pickmann in Lima, specializing in mining law, mergers, acquisitions, and mining related permitting.

TSX.V: PERU | OTCQB: CHKKF | FRA: 1ZX



ESG PROGRAMS









Chakana's ESG Policy Debuted on the Website in January '22

Environmetal Programs

- Baseline studies
- Air, water, soil Monitoring
- Community participation
- Dust control
- Tree planting
- Waste/residual disposal
- Recycling
- Slope stabilization
- Access improvements
- Reclamation

Social Programs

- **Employment**
- Covid relief
- Community gardens
- Textile program
- Tree planting
- Infrastructure improvements
- Medical/Dental assistance
- Local sourcing
- Agriculture education
- Holiday campaigns









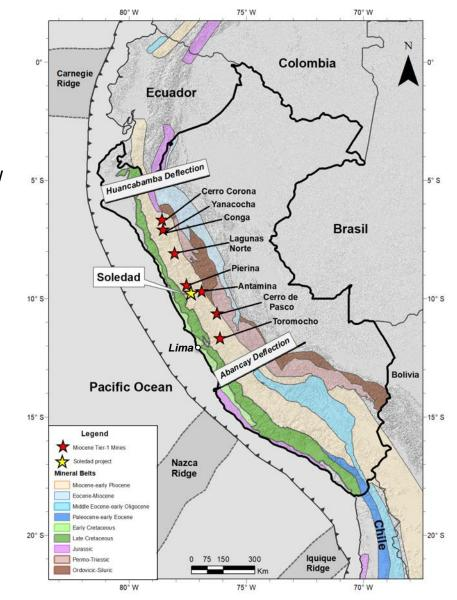


TSX.V: PERU | OTCQB: CHKKF | FRA: 1ZX



Ancash – Premiere Mining Province

- 30 km S of Barrick's Pierina Gold mine; 60 km WSW Teck's Antamina mine
- Cordillera Negra within Peru's highly mineralized Miocene copper-gold belt
- Aija-Ticapampa mining district: <u>4 active mines</u>, 2 processing plants
- Excellent infrastructure
 - Reasonable elevation: 3800-4600m
 - Grid power (35% renewable) and plentiful water
- Engaged communities with long-term involvement in mining





PERU

CHAKANA C O P P E R

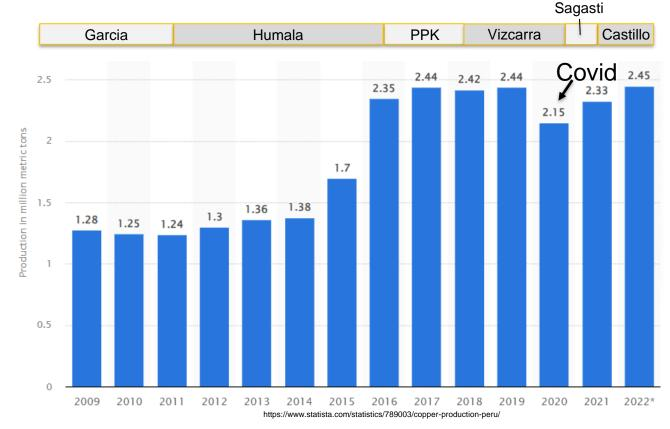
COPPER PRODUCTION 2009-2022

Forecast 2023 2.7 2024 2.8

5 Presidents in last 4 years!

3 FIE	Sidents	III iasi 4	4 years:		
S. A.	Alan García	28 July 2006	28 July 2011		
	Ollanta Humala	28 July 2011	28 July 2016		
	Pedro Pablo Kuczynski	28 July 2016	23 March 2018		
	Martín Vizcarra	23 March 2018	9 November 2020		
	Manuel Merino	15 November 2020			
3	Francisco Sagasti	17 November 2020	28 July 2021		
	Pedro Castillo	28 July 2021	7 December 2022		
	Dina Boluarte	7 December 2022	Incumbent		

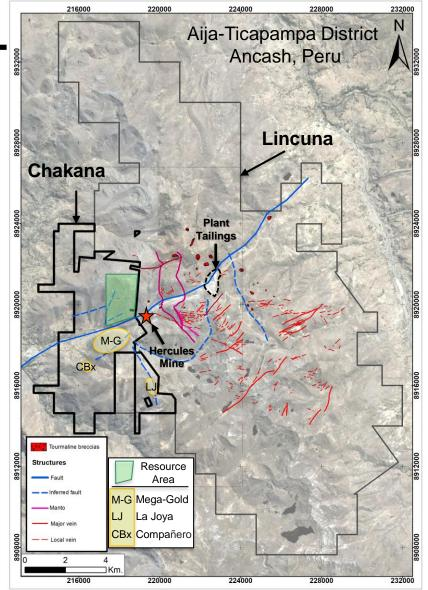
Peru Copper Production 2009 to 2022 (m tonnes)



AIJA-TICAPAMPA DISTRICT

Active mining district with

- 4 mines and 2 concentrate plants
- 150 km² district footprint
- Grid power, improved roads, water
- Supportive communities, local skilled labor
- Major mine services center nearby at Huaraz





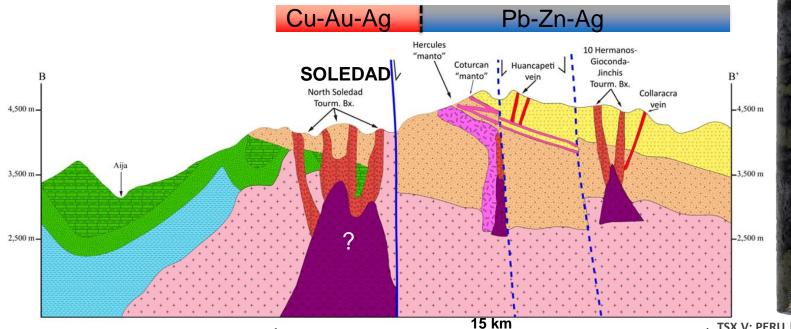
SOLEDAD DISCOVERY

TIP OF THE ICEBERG

CHAKANA C O P P E R

Typical breccia-hosted mineralization at Soledad

- Aija-Ticapampa District: 150 km² zoned district
- Soledad:12 km² tourmaline breccia mineral system
- Only 28/154 targets tested (18%)
- Initial resource on shallower extent of 7 breccia pipes
- Potentially 50 to 100 breccia pipes
- Megabreccia, disseminated gold, and porphyry potential



TSX.V: PERU | OTCQB: CHKKF | FRA: 1ZX

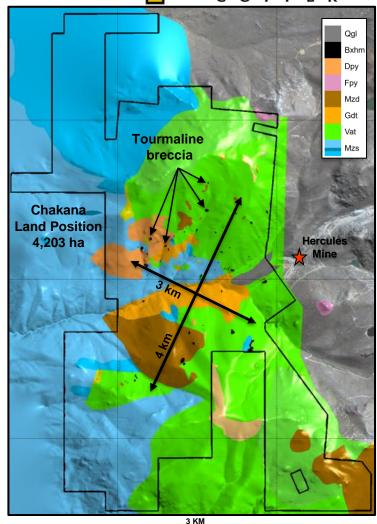


TOURMALINE BRECCIAS

- 103 tourmaline breccia outcrops mapped at surface
- 12 km² footprint of breccia mineral system
- Blind (hidden) breccia pipes found in drilling and inferred from geophysics
- Breccias coalescing to form larger breccia bodies confirmed in drilling
- Breccias vertically extensive; ~800m below surface at Bx 6 and still open





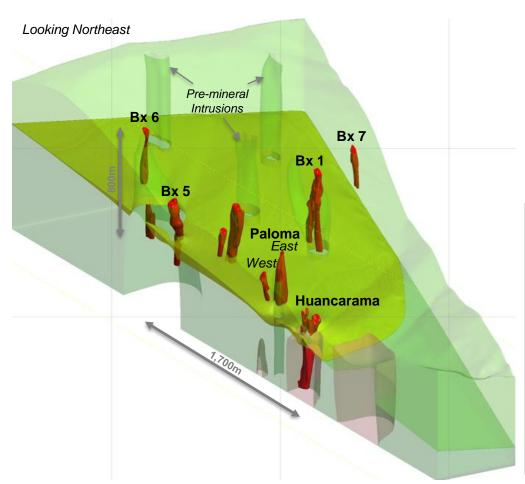


13

SOLEDAD PROJECT

BRECCIAS IN INITIAL RESOURCE





- All breccias are open at depth
- Vertically extensive
- Circular to oval shape (~60 to100m diameter)
- Several pipes increasing diameter with depth
- Bx 1 has adjacent blind pipe
- Huancarama breccias coalesce into larger bred
- Spatial relation with pre-mineral intrusions
- Causative intrusion yet to be discovered



TSX.V: PERU | OTCQB: CHKKF | FRA: 1ZX

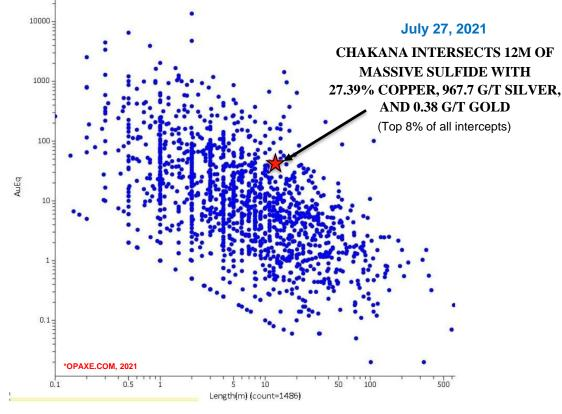
CHAKANA C O P P E R

WORLD CLASS MINERALIZATION

Massive chalcopyrite in Bx 1




Best Intercepts Globally out of 1,486 Cu-Au-Ag Projects Since 2015*



SOLEDAD - ADDITIONAL UPSIDE POTENTIAL



LATE-STAGE COPPER REPLACEMENT



Mineralization OUTSIDE Breccia Pipe Within Monzodiorite Wallrock Around Bx 1



TSX.V: PERU | OTCQB: CHKKF | FRA: 1ZX

INITIAL RESOURCE ESTIMATE



191,000 oz Au, 11.7 moz Ag, 130 mlbs Cu

Inferred Resource Estimate for Seven Breccia Pipes*

Cut -Off								
(US\$)	Туре	Breccia	Tonnes	Au (g/t)	Ag (g/t)	Cu (%)	Cu_eq*	Au_eq*
\$25.00	Open Pit	Breccia 1	486,000	2.46	58.7	1.08		
\$25.00	Open Pit	Breccia 5	612,000	1.34	22.7	0.44		
\$25.00	Open Pit	Breccia 6	19,000	0.59	60.7	0.03		
\$25.00	Open Pit	Breccia 7	76,000	0.65	13.1	0.32		
\$25.00	Open Pit	Huancarama	386,000	0.32	40.1	0.42		
\$25.00	Open Pit	Paloma E	141,000	0.61	18.2	0.35		
\$25.00	Open Pit	Paloma W	169,000	0.85	44.0	1.12		
\$25.00	Open Pit Total	All Pipes	1,889,000	1.29	37.1	0.65	1.72	2.73
\$60.00	Underground	Breccia 1	2,170,000	0.65	85.7	1.24		
\$60.00	Underground	Breccia 5	1,045,000	1.08	13.6	0.86		
\$60.00	Underground	Breccia 6	114,000	1.28	88.5	0.29		
\$60.00	Underground	Breccia 7	177,000	0.78	103.7	0.11		
\$60.00	Underground	Huancarama	1,185,000	0.52	53.5	0.79		
\$60.00	Underground	Paloma E	82,000	0.22	23.3	0.68		
\$60.00	Underground	Paloma W	67,000	0.59	17.0	0.78		
\$60.00	Underground Total	All Pipes	4,842,000	0.72	61.0	0.97	1.85	2.93
	Open Pit + UG	All Pipes	6,731,000	0.88	54.2	0.88	1.81	2.87

50% of known inferred tonnage (3.3 Mt) is at 2.75% Cu-eq* (4.15 g/t Au-eq)

^{*} Cu_eq and Au_eq values were calculated using copper, gold, and silver. Metal prices utilized for the calculations are Cu – U\$\$3.50/lb, Au – U\$\$1,600/oz, and Ag – U\$\$20/oz. Metal recoveries are assumed to be 90% for Cu, 85% for Au, and 75% for Ag. The formulas utilized to calculate equivalent values are Cu-eq (%) = Cu% + (Au g/t * 0.629639) + (Ag g/t * 0.006945) and Au-eq (g/t) = Au g/t + (Cu% * 1.58821) + (Ag g/t * 0.011029).

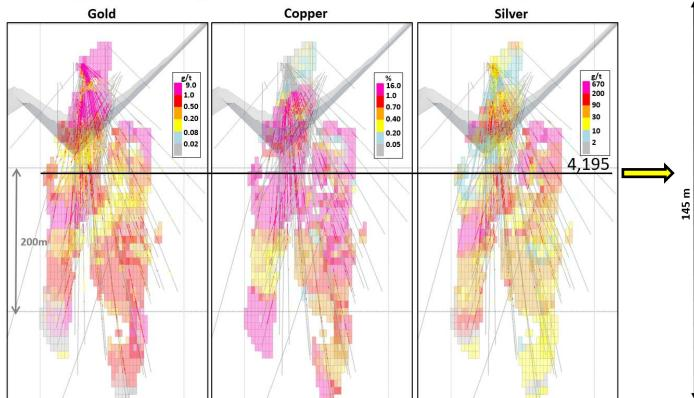
TSX.V: PERU | OTCQB: CHKKF | FRA: 1ZX

17

SOLEDAD PROJECT

RESOURCE REVIEW

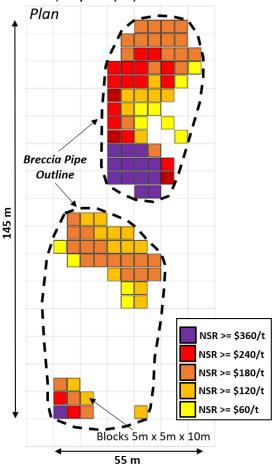
Breccia Pipe 1: Section Looking West – Metal Distribution in Block Model Above US\$60 Cut-Off



Metal prices utilized for the calculations are Cu – US\$3.50/lb, Au – US\$1,600/oz, and Ag – US\$20/oz. Metal recoveries are assumed to be 90% for Cu, 85% for Au, and 75% for Ag.



Bx 1 – 4,195 Bench 2.29% Cu, 0.49 g/t Au, 168 g/t Ag US\$261/t NSR; 67,430 tonnes



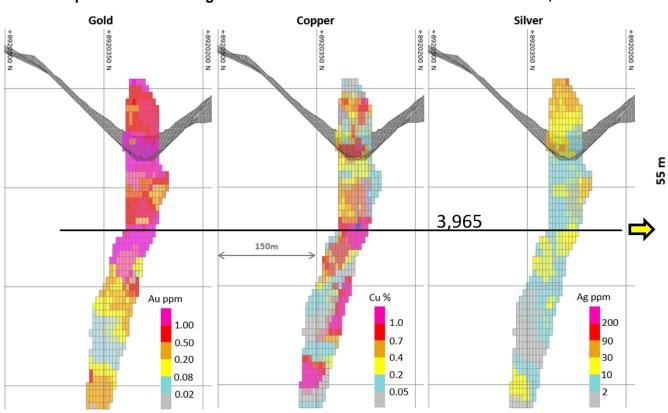
18

SOLEDAD PROJECT

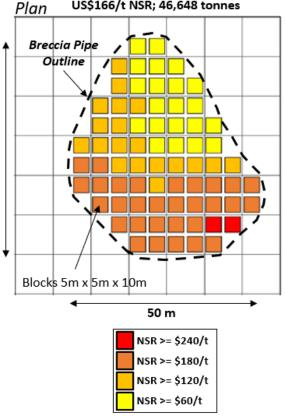
RESOURCE REVIEW

CHAKANA C O P P E R

Breccia Pipe 5: Section Looking East – Metal Distribution in Block Model Above US\$60 Cut-Off



Bx 5 – 3,965 Bench 1.05% Cu, 1.97 g/t Au, 15 g/t Ag US\$166/t NSR; 46,648 tonnes



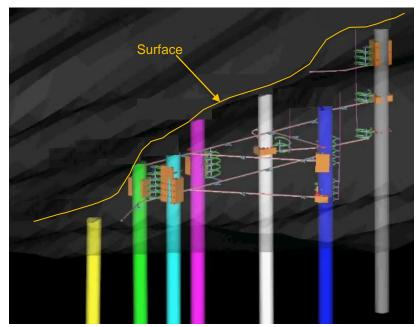
Metal prices utilized for the calculations are Cu - US\$3.50/lb, Au - US\$1,600/oz, and Ag - US\$20/oz. Metal recoveries are assumed to be 90% for Cu, 85% for Au, and 75% for Ag.

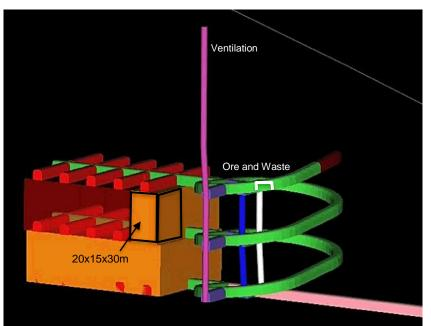
CONVENTIONAL MINING METHODS



Possible Mining Scenarios when Mineral Reserves are Defined

- Small open cuts to take out top of breccia pipes
- Underground, mechanized mine using local miners
- · Sublevel mining a conventional mining approach
- Topography allows several access tunnels at optimal elevations to initiate mining, while integrated underground mine infrastructure is developed
- Multiple working faces will allow production to balance head grades with tonnage delivered to surface
- Small underground footprint, for environmental & community benefit





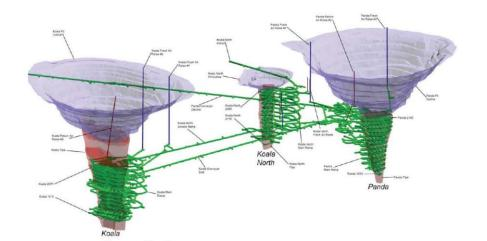
Close spacing of pipes would allow integrated underground infrastructure

MINING APPROACH EXAMPLE

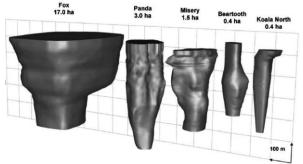


Ekati Diamond Mine, Nunavut

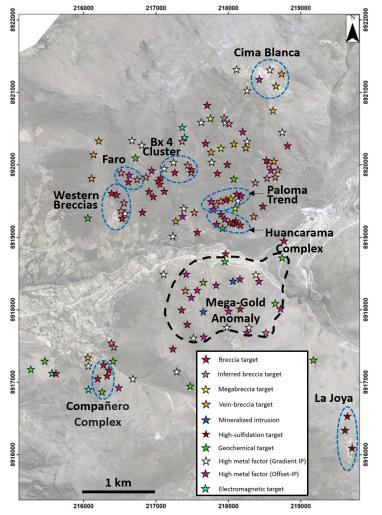
- Mining multiple pipes
- Open cut first, then underground
- Tourmaline pipes similar to kimberlite pipes but different geometry
- Topography allows adits into pipes at Soledad vs shafts







EXPLORATION





154 Total Targets/28 Drill Tested (18%)

80 Breccia targets that includes:

- 41 Outcropping breccias
- 23 Inferred breccia
- 03 Megabreccias
- 13 Vein-breccia targets

74 Non-breccia targets: (Possibly related to blind breccias)

- 20 Stand alone geochemical targets
- 24 Stand alone High metal factor GA
- 21 Stand alone High metal factor OFFSET
- 04 Stand alone Electromagnetic targets
- 02 Mineralized intrusion
- 03 High sulfidation alteration

EXPLORATION



Permit approved June 28, 2023 for south side of project



MINISTERIO DE ENERGÍA Y MINAS

Resolución Directoral

Nº 0402-2023-MINEM/DGM

Lima, 28 de junio del 2023

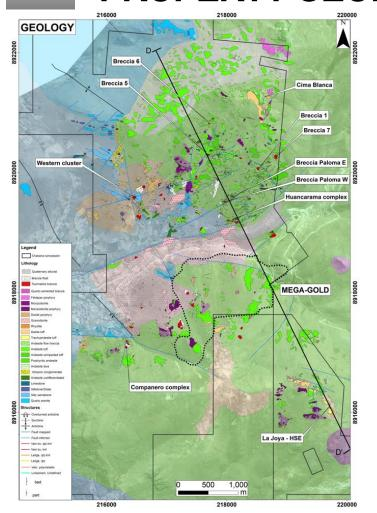
VISTO, el Informe N° 0083-2023-MINEM-DGM-DTM/IEX en relación al Expediente N° 3450245, sobre la solicitud de autorización de actividades de exploración del proyecto "SOLEDAD", de la CHAKANA RESOURCES S.A.C. ubicado en el distrito y provincia de Aija y departamento de Ancash;

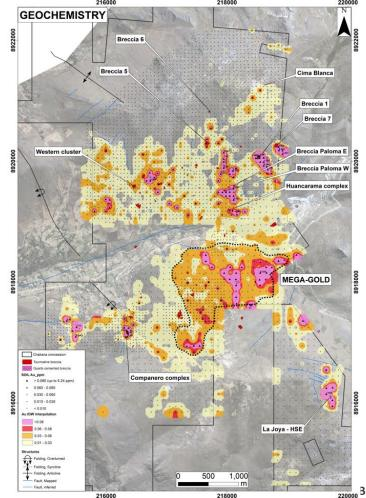
23

SOLEDAD PROJECT

CHAKANA C O P P E R

PROPERTY GEOLOGY/GCX

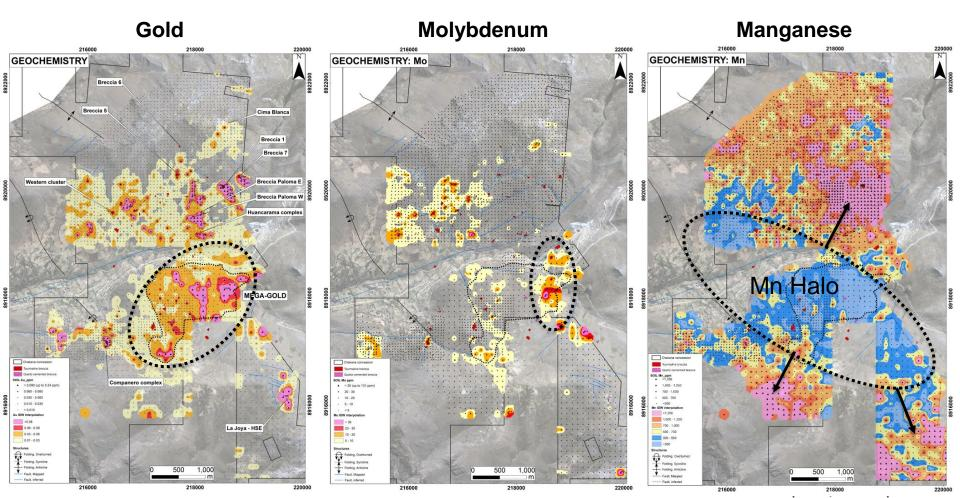






PROPERTY GEOCHEMISTRY



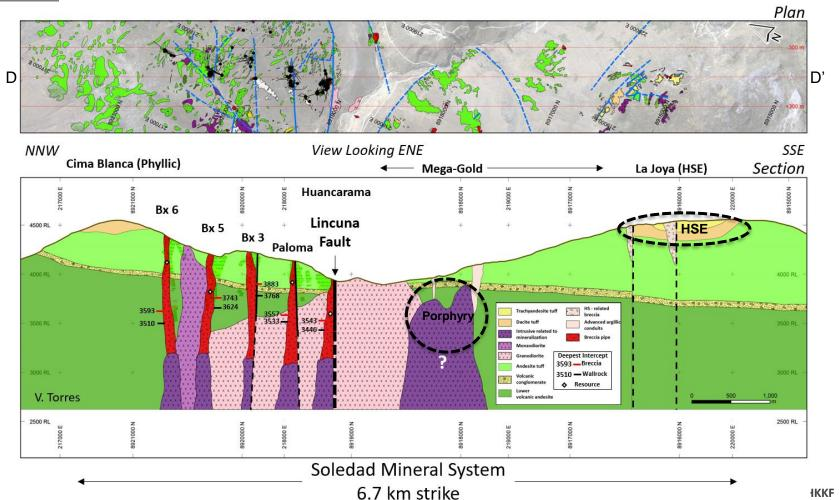


25

SOLEDAD PROJECT

PROPERTY GEOLOGY





500 m



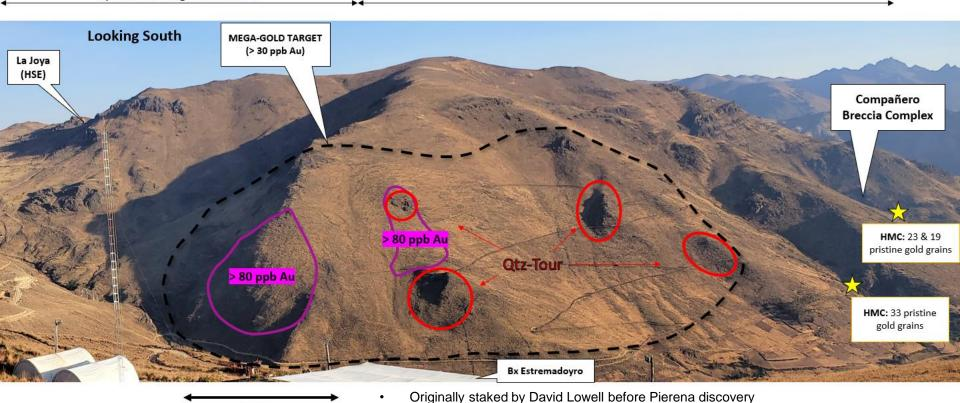
Conspicuous quartz-white mica alteration overprinted by advanced argillic alteration

Tourmaline-quartz-white mica alteration (strong hematite zones)

RTZ drilled porphyry target in 1996 – low grade porphyry

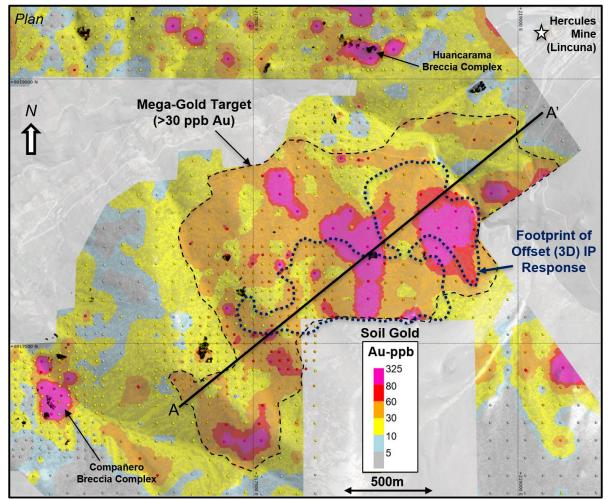
Chakana first soil survey and to take HMCs

Buenaventura drilled La Joya - 18.2 m @ 227.03 g/t Ag, 0.177 g/t Au



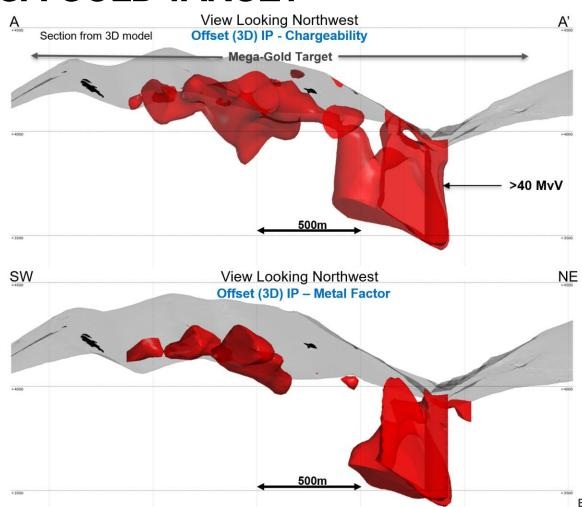
CHAKANA COPPER

MEGA-GOLD TARGET



CHAKANA C O P P E R

MEGA-GOLD TARGET



29

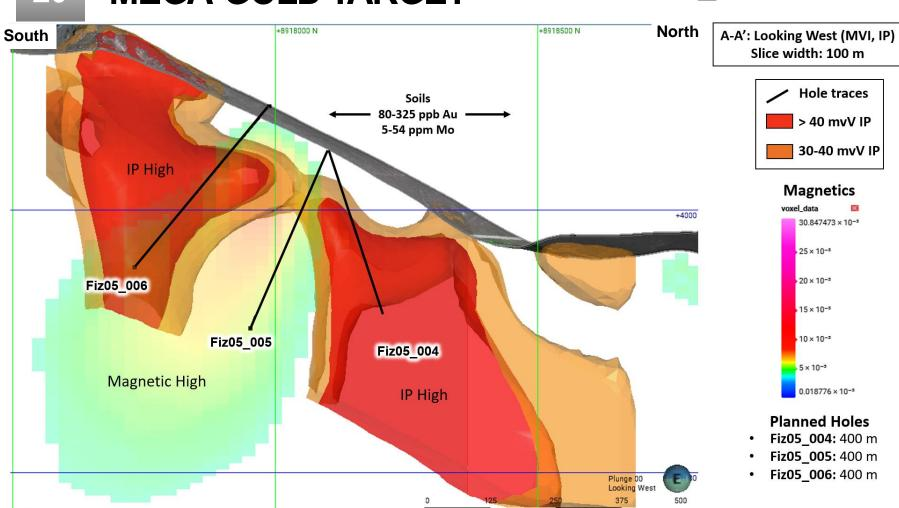
+8917500 N

SOLEDAD PROJECT

MEGA-GOLD TARGET

+8918000 N









MEGA-GOLD TARGET



Advanced argillic (pyrophyllite, dickite, zunyite, diaspore) - High temp



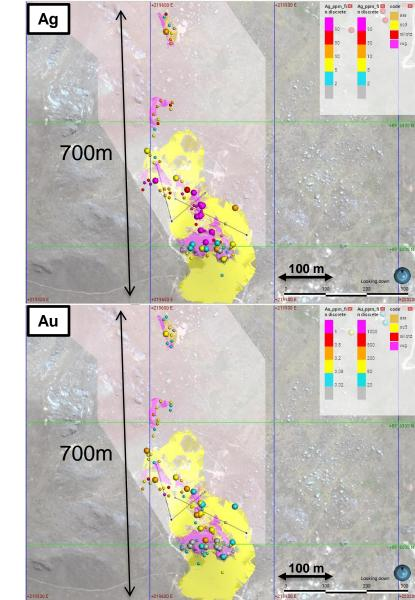


31 LA JOYA (HSE)

- History: Previously drilled by Buenaventura
- Mineralization: sulfosalts, pyrite, jarosite
- Alteration: Advanced argillic alteration dickite, alunite, vuggy silica)
- Geochemistry: Rock chip grades up to 1,300 g/t Ag, 0.36 g/t Au

Vuggy Silica






Resistivity

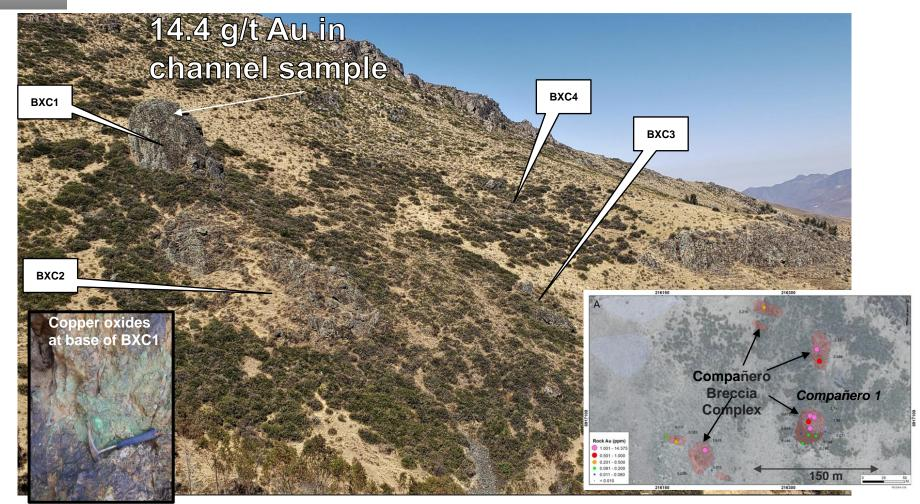
ESTREMADOYRO BRECCIA PIPE

- Mineralization: Gold and Cu-oxides at Surface
- **Geochemistry:** Rock chip grades up to 1.25 g/t Au, 37.6 g/t Ag, 0.57% Cu
- **Geophysics:** Low resistive IP response (typical mineralized breccia response)
- NS elongated breccia, similar elevation to Huancarama, artisanal mining



COMPANERO BRECCIA COMPLEX ***







	2023				2024				
Activity	Q1	Q2	Q3	Q4	Q1	Q2	Q3	Q4	
Targeting - south side									
South side permit		\Rightarrow							
Environmental monitoring									
Financing (C\$3.0m pp)									
Road/platform construction									
Drill testing new targets (south side; 3,000m)									
Mineralogy/metallurgical, engineering studies									
ESG programs									

Main Catalysts

- Exploration drilling discovery
- Resource drilling updated resource
- PEA on expanded resource

INVESTMENT OPPORTUNITY



Soledad Initial Mineral Resource – Tip of the Iceberg

- Bx1, Bx 5, Bx 6, Bx 7, Paloma East, Paloma West, Huancarama open at depth
- 191,000 oz Au, 11.7 moz Ag, 130 million lbs of Cu (1.81% Cu-eq; 2.87 gpt Au-eq)
- Multiple and extensive high-grade Cu-Au-Ag deposits starting at surface

Tier 1 Discovery Potential

- 12 km² tourmaline breccia mineral system: potentially 50-100 breccia pipes
- 154 targets defined through multidisciplinary exploration, only 18% tested
- Targets: porphyry, HSE, breccia pipes; April 1, 2024 start of drilling

Favourable Jurisdiction – Ancash Province

- Peru is a mining country, and always will be
- Exceptional location with history of mining, infrastructure, skilled labor

Exposure to High-Grade Precious & Critical Metals Discovery

- Looming copper supply deficit due to global clean energy initiatives
- Current valuation provides exceptional upside potential
- High-grade deposits have lower developments costs and much less impact on the environment

Strong Management Team – Track record in raising capital







APPENDIX



TSX.V: PERU | OTCQB: CHKKF | FRA: 1ZX

RESOURCE ESTIMATE



- Mineral resources were estimated by Bill Tanaka and audited and accepted by Dr. Gilles Arseneau of ARSENEAU Consulting Services Inc. of Vancouver.
- Resources were estimated for seven tourmaline breccias by ordinary kriging into 5 by 5 by 10 m blocks.
- The mineral resources were estimated in accordance with the CIM Best practices guidelines of 2019 and in accordance with National Instrument 43-101.
- Near surface mineral resources were reported inside an optimized pit shell and at a dollar equivalent cut-off of US\$25.00.
- The dollar equivalent is calculated using a \$US\$1,600 per ounce for gold, US\$20 per ounce for silver, and US\$3.50 per pound for copper.
- Metallurgical recoveries were assumed to be 85% for gold, 75% for silver and 90% for copper.
- Material not captured by the optimized pit shell was assumed to be extractable by underground mining methods if the blocks were above a US\$60 cut-off and represented a shape amenable to underground mining below the pit shell.
- ◆ Lead and zinc values also present at Soledad were not considered in the equivalent calculation